Chapter 12

Stretch, fold, prune

I.1. Introduction to conjugacy problems for diffeomorphisms. This is a survey article on the area of global analysis defined by differentiable dynamical systems or equivalently the action (differentiable) of a Lie group G on a manifold M. Here Diff(M) is the group of all diffeomorphisms of M and a diffeomorphism is a differentiable map with a differentiable inverse. (...) Our problem is to study the global structure, i.e., all of the orbits of M.

-Stephen Smale, Differentiable Dynamical Systems

Te have learned that the Rössler attractor is very thin, but otherwise the return maps that we found were disquieting – figure 3.6 did not appear to be a one-to-one map. This apparent loss of invertibility is an artifact of projection of higher-dimensional return maps onto their lower-dimensional subspaces. As the choice of a lower-dimensional subspace is arbitrary, the resulting snapshots of return maps look rather arbitrary, too. Such observations beg a question: Does there exist a natural, intrinsic coordinate system in which we should plot a return map?

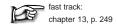
We shall argue in sect. 12.1 that the answer is yes: The intrinsic coordinates are given by the stable/unstable manifolds, and a return map should be plotted as a map from the unstable manifold back onto the immediate neighborhood of the unstable manifold. In chapter 5 we established that Floquet multipliers of periodic orbits are (local) dynamical invariants. Here we shall show that every equilibrium point and every periodic orbit carries with it stable and unstable manifolds which provide topologically invariant global foliation of the state space. They will enable us to partition the state space in a dynamically invariant way, and assign symbolic dynamics itineraries to trajectories.

The topology of stretching and folding fixes the relative spatial ordering of trajectories, and separates the admissible and inadmissible itineraries. We illustrate how this works on Hénon map example 12.3. Determining which symbol sequences are absent, or 'pruned' is a formidable problem when viewed in the state CHAPTER 12. STRETCH, FOLD, PRUNE

226

space, $[x_1, x_2, ..., x_d]$ coordinates. It is equivalent to the problem of determining the location of all homoclinic tangencies, or all turning points of the Hénon attractor. They are dense on the attractor, and show no self-similar structure in the state space coordinates. However, in the 'danish pastry' representation of sect. 12.3 (and the 'pruned danish,' in American vernacular, of sect. 12.4), the pruning problem is visualized as crisply as the New York subway map; any itinerary which strays into the 'pruned region' is banned.

The level is distinctly cyclist, in distinction to the pedestrian tempo of the preceding chapter. Skip most of this chapter unless you really need to get into nitty-gritty details of symbolic dynamics.



12.1 Going global: stable/unstable manifolds

The complexity of this figure will be striking, and I shall not even try to draw it.

- H. Poincaré, on his discovery of homoclinic tangles, Les méthodes nouvelles de la méchanique céleste

The Jacobian matrix J^t transports an infinitesimal neighborhood, its eigenvalues and eigen-directions describing deformation of an initial infinitesimal sphere of



neighboring trajectories into an ellipsoid time t later, as in figure 4.2. Nearby trajectories separate exponentially along the unstable directions, approach each other along the stable directions, and creep along the marginal directions.

The fixed point q Jacobian matrix J(x) eigenvectors (5.12) form a rectilinear coordinate frame in which the flow into, out of, or encircling the fixed point is



linear in the sense of sect

The continuations of the span of the local stable, unstable eigen-directions into global curvilinear invariant manifolds are called the stable, respectively unstable manifolds. They consist of all points which march into the fixed point forward, respectively backward in time

$$W^{s} = \left\{ x \in \mathcal{M} : f^{t}(x) - x_{q} \to 0 \text{ as } t \to \infty \right\}$$

$$W^{u} = \left\{ x \in \mathcal{M} : f^{-t}(x) - x_{q} \to 0 \text{ as } t \to \infty \right\}. \tag{12.1}$$

Eigenvectors $\mathbf{e}^{(i)}$ of the monodromy matrix J(x) play a special role - on them the action of the dynamics is the linear multiplication by Λ_i (for a real eigenvector) along 1-dimensional invariant curve $W_{(i)}^{u,s}$ or spiral in/out action in a 2-D surface (for a complex pair). For $t \to \pm \infty$ a finite segment on $W_{(c)}^{s}$, respectively $W_{(e)}^{u}$ converges to the linearized map eigenvector $\mathbf{e}^{(c)}$, respectively $\mathbf{e}^{(e)}$, where $C_{(e)}^{u}$ (estand respectively for 'contracting,' 'expanding.' In this sense each eigenvector defines a (curvilinear) axis of the stable, respectively unstable manifold.

Actual construction of these manifolds is the converse of their definition (12.1): one starts with an arbitrarily small segment of a fixed point eigenvector and lets evolution stretch it into a finite segment of the associated manifold. As a periodic point x on cycle p is a fixed point of $f^{T_p}(x)$, the fixed point discussion that follows applies equally well to equilibria and periodic orbits.

Expanding real and positive Floquet multiplier. Consider *i*th expanding eigenvalue, eigenvector pair $(\Lambda_i, \mathbf{e}^{(i)})$ computed from $J = J_p(x)$ evaluated at a fixed point x,

$$J(x)\mathbf{e}^{(i)}(x) = \Lambda_i \mathbf{e}^{(i)}(x), \quad x \in \mathcal{M}_p, \quad \Lambda_i > 1.$$
 (12.2)

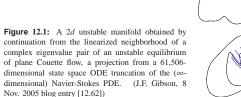
Take an infinitesimal eigenvector $\mathbf{e}^{(i)}(x)$, $\|\mathbf{e}^{(i)}(x)\| = \varepsilon \ll 1$, and its return $\Lambda_i \mathbf{e}^{(i)}(x)$ after one period T_p . Sprinkle the straight interval between $[\varepsilon, \Lambda_i \varepsilon] \subset W_{(i)}^u$ with a large number of points $x^{(k)}$, for example equidistantly spaced on logarithmic scale between $\ln \varepsilon$ and $\ln \Lambda_i + \ln \varepsilon$. The successive returns of these points $f^{T_p}(x^{(k)})$, $f^{2T_p}(x^{(k)})$, \cdots , $f^{mT_p}(x^{(k)})$ trace out the 1d curve $W_{(i)}^u$ within the unstable manifold. As separations between points tend to grow exponentially, every so often one needs to interpolate new starting points between the rarified ones. Repeat for $-\mathbf{e}^{(i)}(x)$.


Contracting real and positive Floquet multiplier. Reverse the action of the map backwards in time. This turns a contracting direction into an expanding one, tracing out the curvilinear stable manifold $W_{(i)}^s$ as a continuation of $\mathbf{e}^{(i)}$.

Expanding/contracting real negative Floquet multiplier. As above, but every even iterate $f^{2T_p}(x^{(k)})$, $f^{4T_p}(x^{(k)})$, $f^{6T_p}(x^{(k)})$ continues in the direction $\mathbf{e}^{(i)}$, every odd one in the direction $-\mathbf{e}^{(i)}$.

Complex Floquet multiplier pair, expanding/contracting. The complex Floquet multiplier pair $\{\Lambda_j, \Lambda_{j+1} = \Lambda_j^*\}$ has Floquet exponents (5.9) of form $\lambda^{(j)} = \mu^{(j)} \pm i\omega^{(j)}$, with the sign of $\mu^{(kj)} \neq 0$ determining whether the linear neighborhood is out / in spiralling. The orthogonal pair of real eigenvectors $\{\text{Re} \, \mathbf{e}^{(j)}, \, \text{Im} \, \mathbf{e}^{(j)} \}$

smale - 19apr2009 ChaosBook.org version13, Dec 31 2009





spans a plane, as in (4.28). $T=2\pi/\omega^{(j)}$ is the time of one turn of the spiral, $J^T \operatorname{Re} \mathbf{e}^{(j)}(x) = |\Lambda_j| \operatorname{Re} \mathbf{e}^{(j)}(x)$. As in the real cases above, sprinkle the straight interval between $[\varepsilon, |\Lambda_j| \varepsilon]$ along $\operatorname{Re} \mathbf{e}^{(j)}(x)$ with a large number of points $x^{(k)}$. The flow will now trace out the 2d invariant manifold as an out / in spiralling strip. Two low-dimensional examples are the unstable manifolds of the Lorenz flow, figure 11.8 (a), and the Rössler flow, figure 11.10 (a). For a highly non-trivial example, see figure 12.1.

The unstable manifolds of a flow are d_u -dimensional. Taken together with the marginally stable direction along the flow, they are rather hard to visualize. A more insightful visualization is offered by (d-1)-dimensional Poincaré sections (3.2) with the marginal flow direction eliminated (see also sect. 3.1.1). Stable, unstable manifolds for maps are defined by

$$\hat{W}^{s} = \left\{ x \in \mathcal{P} : P^{n}(x) - x_{q} \to 0 \text{ as } n \to \infty \right\}$$

$$\hat{W}^{u} = \left\{ x \in \mathcal{P} : P^{-n}(x) - x_{q} \to 0 \text{ as } n \to \infty \right\}, \qquad (12.3)$$

where P(x) is the (d-1)-dimensional return map (3.1). In what follows, all invariant manifolds W^u , W^s will be restricted to their Poincaré sections \hat{W}^u , \hat{W}^s .

Example 12.1 A section at a fixed point with a complex Floquet multiplier pair: (continued from example 3.1) The simplest choice of a Poincaré section for a fixed (or periodic) point x_q with a complex Floquet multiplier pair is the plane $\mathcal P$ specified by the fixed point (located at the tip of the vector x_q) and the eigenvector $\operatorname{Im} e^{(k)}$ perpendicular to the plane. A point x is in the section $\mathcal P$ if it satisfies the condition

$$(x - x_a) \cdot \operatorname{Im} \mathbf{e}^{(k)} = 0. \tag{12.4}$$

In the neighborhood of x_q the spiral out/in motion is in the $\{\text{Re}\,\mathbf{e}^{(k)}, \text{Im}\,\mathbf{e}^{(k)}\}$ plane, and thus guaranteed to be cut by the Poincaré section $\mathcal P$ normal to $\mathbf{e}^{(k)}$.

In general the full state space eigenvectors do not lie in a Poincaré section; the eigenvectors $\hat{\mathbf{e}}^{(j)}$ tangent to the section are given by (5.20). Furthermore, while in the linear neighborhood of fixed point x the trajectories return with approximate periodicity T_p , this is not the case for the globally continued manifolds; $\tau(x)$, or the first return times (3.1) differ, and the $\hat{W}_{(j)}^u$ restricted to the Poincaré section is

obtained by continuing trajectories of the points from the full state space curve $W_{(i)}^u$ to the section \mathcal{P} .

For long times the unstable manifolds wander throughout the connected ergodic component, and are no more informative than an ergodic trajectory. For example, the line with equitemporal knots in figure 12.1 starts out on a smoothly curved neighborhood of the equilibrium, but after a 'turbulent' episode decays into an attractive equilibrium point. The trick is to stop continuing an invariant manifold while the going is still good.

Learning where to stop is a bit of a technical exercise, the reader might prefer to skip next section on the first reading.

12.1.1 Parametrization of invariant manifolds

As the flow is nonlinear, there is no 'natural' linear basis to represent it. Wistful hopes like 'POD modes,' 'Karhunen-Loève,' and other linear changes of bases do not cut it. The invariant manifolds are curved, and their coordinatizations are of necessity curvilinear, just as the maps of our globe are, but infinitely foliated and thus much harder to chart.

Let us illustrate this by parameterizing a 1d slice of an unstable manifold by its arclength. Sprinkle evenly points $\{x^{(1)}, x^{(2)}, \dots, x^{(N-1)}\}\$ between the equilibrium point $x_q = x^{(0)}$ and point $x = x^{(N)}$, along the 1*d* unstable manifold continuation $x^{(k)} \in \hat{W}^u_{(j)}$ of the unstable $\hat{\mathbf{e}}^{(j)}$ eigendirection (we shall omit the eigendirection label (i) in what follows). Then the arclength from equilibrium point $x_a = x^{(0)}$ to $x = x^{(N)}$ is given by

$$s^{2} = \lim_{N \to \infty} \sum_{k=1}^{N} g_{ij} dx_{i}^{(k)} dx_{j}^{(k)}, \qquad dx_{i}^{(k)} = x_{i}^{(k)} - x_{i}^{(k-1)}.$$
 (12.5)

For the lack of a better idea (perhaps the dynamically determined $g = J^T J$ would be a more natural metric?) let us measure arclength in the Euclidian metric, $g_{ij} =$ δ_{ii} , so

$$s = \lim_{N \to \infty} \left(\sum_{k=1}^{N} \left(dx^{(k)} \right)^2 \right)^{1/2} . \tag{12.6}$$

By definition $f^{\tau(x)}(x) \in \hat{W}^u_{(i)}$, so $f^t(x)$ induces a 1*d* map $s(s_0, \tau) = s(f^{\tau(x_0)}(x_0))$.

If you find yourself mystified by Smale's article abstract quoted on page 230,

Turning points are points on the unstable manifold for which the local unstable manifold curvature diverges for forward iterates of the map, i.e., points at which the manifold folds back onto itself arbitrarily sharply. For our purposes, approximate turning points suffice. The 1d curve $\hat{W}_{(j)}^u$ starts out linear at x_q , then gently curves until -under the influence of other unstable equilibria and/or periodic orbits—it folds back sharply at 'turning points' and then nearly retraces itself. This is likely to happen if there is only one unstable direction, as we saw in the Rössler attractor example 11.3, but if there are several, the 'turning point' might get stretched out in the non-leading expanding directions.

The trick is to figure out a good base segment to the nearest turning point $L = [0, s_h]$, and after the foldback assign to $s(x, t) > s_h$ the nearest point s on the base segment. If the stable manifold contraction is strong, the 2nd coordinate connecting $s(x, t) \rightarrow s$ can be neglected. We saw in example 11.3 how this works. You might, by nature and temperament, take the dark view: Rössler has helpful properties, namely insanely strong contraction along a 1-dimensional stable direction, that are not present in real problems, such as turbulence in a plane Couette flow, and thus the lessons of chapter 11 of no use when it comes to real plumbing. For this reason, both of the training examples to come, the billiards and the Hénon map are of Hamiltonian, phase space preserving type, and thus as far from being insanely contracting as possible. Yet, to a thoughtful reader, they unfold themselves as pages of a book.

Assign to each d-dimensional point $\hat{x} \in L_a$ a coordinate $s = s(\hat{x})$ whose value is the Euclidean arclength (12.5) to x_q measured along the 1-dimensional \mathcal{P}_q section of the x_a unstable manifold. Next, for a nearby point $\hat{x}_0 \notin L_a$ determine the point $\hat{x}_1 \in L_a$ which minimizes the Euclidean distance $(\hat{x}_0 - \hat{x}_1)^2$, and assign arc length coordinate value $s_0 = s(\hat{x}_1)$ to \hat{x}_0 . In this way, an approximate 1-dimensional intrinsic coordinate system is built along the unstable manifold. This parametrization is useful if the non-wandering set is sufficiently thin that its perpendicular extent can be neglected, with every point on the non-wandering set assigned the nearest point on the base segment L_a .

Armed with this intrinsic curvilinear coordinate parametrization, we are now in a position to construct a 1-dimensional model of the dynamics on the nonwandering set. If \hat{x}_n is the nth Poincaré section of a trajectory in neighborhood of x_0 , and s_n is the corresponding curvilinear coordinate, then $s_{n+1} = f^{\tau_n}(s_n)$ models the full state space dynamics $\hat{x}_n \to \hat{x}_{n+1}$. We approximate $f(s_n)$ by a smooth, continuous 1-dimensional map $f: L_a \to L_a$ by taking $\hat{x}_n \in L_a$, and assigning to \hat{x}_{n+1} the nearest base segment point $s_{n+1} = s(\hat{x}_{n+1})$.

12.2 Horseshoes

about 'the action (differentiable) of a Lie group G on a manifold M,' time has come to bring Smale to everyman. If you still remain mystified by the end of this chapter, reading chapter 16 might help; for example, the Liouville operators

is labeled 1.



form a Lie group of symplectic, or canonical transformations acting on the (p, q)

manifold.

exercise 12.1 folded into a 'horseshoe' (we shall belabor this in figure 12.4). We now offer two If a flow is locally unstable but globally bounded, any open ball of initial vertible flow sketched in figure 11.10 which returns a Poincaré section of the flow sected at most twice. We shall refer to such mappings with at most 2" transverse points will be stretched out and then folded. An example is a 3-dimensional inexamples of locally unstable but globally bounded flows which return an initial area stretched and folded into a 'horseshoe,' such that the initial area is interself-intersections at the nth iteration as the once-folding maps.

ficiently separated disks (see figure 11.6), is an example of a complete Smale The first example is the 3-disk game of pinball figure 11.5, which, for sufhorseshoe. We start by exploiting its symmetry to simplify it, and then partition its state space by its stable / unstable manifolds.

tries of the dynamics in order to obtain a more efficient description. We do this in a ple 11.2) The $\mathcal{A} = \{1,2,3\}$ symbolic dynamics for 3-disk system is neither unique, (continued from examnor necessarily the smartest one - before proceeding it pays to quotient the symme-Example 12.2 Recoding 3-disk dynamics in binary. quick way here, and redo it in more detail in sect. 12.5.

is important is how a trajectory evolves as it hits subsequent disks, not what label the starting disk had. We exploit this symmetry by recoding, in this case replacing the absolute disk labels by relative symbols, indicating the type of the collision. For the 3-As the three disks are equidistantly spaced, the disk labels are arbitrary; what disk game of pinball there are two topologically distinct kinds of collisions, figure 12.2:

$$s_{i} = \begin{cases} 0 : pinball returns to the disk it came from \\ 1 : pinball continues to the third disk. \end{cases}$$
 (12.7)

exercise 11.1

In the binary recoding of the 3-disk symbolic dynamics the prohibition of self-bounces is automatic. If the disks are sufficiently far apart there are no further restrictions on symbols, the symbolic dynamics is complete, and all binary sequences (see table 15.1) are admissible

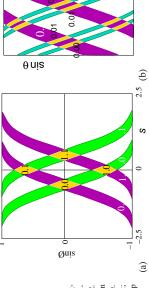
given past itinerary. Another way to look at the survivors after two bounces is to plot tor), we also need increasingly precise specification of $x_0 = (s_0, p_0)$ in order to follow a \mathcal{M}_{S_1,s_2} , the intersection of \mathcal{M}_{s_2} with the strips \mathcal{M}_{S_1} obtained by time reversal (the velocity changes sign $\sin\phi \to -\sin\phi$). $M_{S_{1},S_{2}}$, figure 12.3 (a), is a 'rectangle' of nearby It is intuitively clear that as we go backward in time (reverse the velocity vectrajectories which have arrived from disk s_1 and are heading for disk s_2 . in example 12.6)

ChaosBook.org version13, Dec 31 2009

smale - 19apr2009



232



(a) Strips Ms2, which have survived a bounce in Figure 12.3: The 3-disk game of pinball of figure 11.5, generated by starting from disk 1, pre-(b) Iteration corresponds to the decimal point shift; for example, all points in the rectangle [1.01] map ceded by disk 2, coded in binary, as in figure 12.2. the past and will survive a bounce in the future. into the rectangles [0.10], [0.11] in one iteration.

The 3-disk repeller does not really look like a 'horseshoe;' the 'fold' is cut out of the picture by allowing the pinballs that fly between the disks to fall off the table and escape. Next example captures the 'stretch & fold' horseshoe dynamics of return maps such as Rössler's, figure 3.5.

exercise 3.5 (continued from exam-Example 12.3 A Hénon repeller complete horseshoe: ple 3.7) Consider 2-dimensional Hénon map

$$(x_{n+1}, y_{n+1}) = (1 - ax_n^2 + by_n, x_n).$$

If you start with a small ball of initial points centered around the fixed point x_0 , and iterate the map, the ball will be stretched and squashed along the unstable manifold W_0^n . Iterated backward in time,

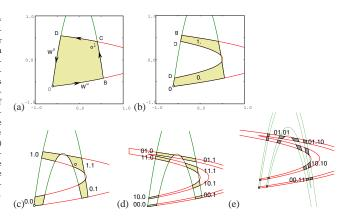
$$(x_{n-1}, y_{n-1}) = (y_n, -b^{-1}(1 - ay_n^2 - x_n)),$$
(12.9)

this small ball of initial points traces out the stable manifold W_0^* . Their intersections enclose the region M, , figure 12.4(a). Any point outside W_0^* border of M, escapes to infinity forward in time, while -by time reversal- any point outside W₀ border arrives from infinity back in paste. In this way the unstable - stable manifolds define topologically, invariant and optimal initial region ${\mathcal M}$; all orbits that stay confined for all times are confined to M . The Hénon map models qualitatively the Poincaré section return map of figure 11.10. For b=0 the Hénon map reduces to the parabola (11.3), and, as shown in sects. 3.3 and 29.1, for $b \neq 0$ it is kind of a fattened parabola; by construction, it takes a rectangular initial area and returns it bent as a horseshoe. Parameter a controls the amount of stretching, while the parameter b controls the amount of compression of the folded horseshoe. For definitiveness, fix the parameter values to a = 6, b = -1; the map is then strongly stretching but area preserving, the furthest away from the strongly dissipative examples discussed in sect. 11.2. The map is quadratic, so it has 2 fixed points $x_0 = f(x_0)$, $x_1 = f(x_1)$ indicated in figure 12.4 (a). For the parameter values at hand, they are both unstable.

segment that lies entirely outside the W^a_0 line. As all points in this segment escape to infinity under forward iteration, this region can safely be cut out and thrown away. \mathcal{M}_s , with $s \in \{0,1\}$. The horseshoe consists of the two strips \mathcal{M}_0 , \mathcal{M}_1 , and the bent Iterated one step forward, the region M is stretched and folded into a Smale horseshoe drawn in figure 12.4 (b). Label the two forward intersections $f(M_i) \cap M_i$ by

ChaosBook.org version13, Dec 31 2009 smale - 19apr2009

Figure 12.4: The Hénon map (12.8) for a = 6, b =−1: fixed point 0 with segments of its stable, unstable manifolds W^s , W^u , and fixed point $\overline{1}$. (a) Their intersection bounds the region $\mathcal{M} = 0BCD$ which contains the non-wandering set Ω . (b) The intersection of the forward image f(M) with M consists of two (future) strips \mathcal{M}_0 , \mathcal{M}_1 , with points BCD brought closer to fixed point $\overline{0}$ by the stable manifold contraction. (c) The intersection of the forward image $f(\mathcal{M})$ with the backward backward $f^{-1}(\mathcal{M})$ is a four-region cover of Ω . (d) The intersection of the twice-folded forward horseshoe $f^2(\mathcal{M})$ with backward horseshoe $f^{-1}(\mathcal{M})$. (e) The intersection of $f^2(\mathcal{M})$ with $f^{-2}(\mathcal{M})$ is a 16region cover of Ω . Iteration yields the complete Smale horseshoe non-wandering set Ω , i.e., the union of all non-wandering points of f, with every forward fold intersecting every backward fold. (P. Cvitanović and Y. Matsuoka)



233

Iterated one step backwards, the region M is again stretched and folded into a horseshoe, figure 12.4 (c). As stability and instability are interchanged under time reversal, this horseshoe is transverse to the forward one. Again the points in the horseshoe bend wander off to infinity as $n \to -\infty$, and we are left with the two (past) strips $\mathcal{M}_0, \mathcal{M}_1$. Iterating two steps forward we obtain the four strips $\mathcal{M}_{11}, \mathcal{M}_{01}, \mathcal{M}_{00}, \mathcal{M}_{10}$, and iterating backwards we obtain the four strips $\mathcal{M}_{.00}, \mathcal{M}_{.01}, \mathcal{M}_{.11}, \mathcal{M}_{.10}$ transverse to the forward ones just as for 3-disk pinball game figure 12.2. Iterating three steps forward we get an 8 strips, and so on ad infinitum. (continued in example 12.4)

What is the significance of the subscript such as $_{.011}$ which labels the $\mathcal{M}_{.011}$ future strip? The two strips \mathcal{M}_0 , \mathcal{M}_1 partition the state space into two regions labeled by the two-letter alphabet $\mathcal{A} = \{0, 1\}$. $S^+ = .011$ is the future itinerary for all $x \in \mathcal{M}_{011}$. Likewise, for the past strips all $x \in \mathcal{M}_{s_{-m} \cdots s_{-1} s_0}$, have the past itinerary $S^- = s_{-m} \cdots s_{-1} s_0$. Which partition we use to present pictorially the regions that do not escape in m iterations is a matter of taste, as the backward strips are the preimages of the forward ones

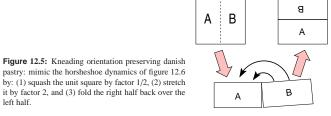
$$\mathcal{M}_{0} = f(\mathcal{M}_{0}), \qquad \mathcal{M}_{1} = f(\mathcal{M}_{1}).$$

 Ω , the non-wandering set (2.2) of \mathcal{M} , is the union of all points whose forward and backward trajectories remain trapped for all time, given by the intersections of all images and preimages of \mathcal{M} :

$$\Omega = \left\{ x : x \in \lim_{m,n \to \infty} f^m(\mathcal{M}_n) \bigcap f^{-n}(\mathcal{M}_n) \right\}. \tag{12.10}$$

Two important properties of the Smale horseshoe are that it has a complete binary symbolic dynamics and that it is structurally stable.

For a *complete* Smale horseshoe every forward fold $f^n(\mathcal{M})$ intersects transversally every backward fold $f^{-m}(\mathcal{M})$, so a unique bi-infinite binary sequence can be



associated to every element of the non-wandering set. A point $x \in \Omega$ is labeled by the intersection of its past and future itineraries $S(x) = \cdots s_{-2}s_{-1}s_0.s_1s_2\cdots$, where $s_n = s$ if $f^n(x) \in \mathcal{M}_{s}$, $s \in \{0, 1\}$ and $n \in \mathbb{Z}$.

remark A.1

The system is said to be structurally stable if all intersections of forward and backward iterates of M remain transverse for sufficiently small perturbations $f \rightarrow$ $f + \delta$ of the flow, for example, for slight displacements of the disks in the pinball problem, or sufficiently small variations of the Hénon map parameters a, b. While section 1.8 structural stability is exceedingly desirable, it is also exceedingly rare. About this, more later.

section 25.2

12.3 Symbol plane

Consider a system for which you have succeeded in constructing a covering symbolic dynamics, such as a well-separated 3-disk system. Now start moving the disks toward each other. At some critical separation a disk will start blocking families of trajectories traversing the other two disks. The order in which trajectories disappear is determined by their relative ordering in space; the ones closest to the intervening disk will be pruned first. Determining inadmissible itineraries requires that we relate the spatial ordering of trajectories to their time ordered itineraries.

exercise 12.7

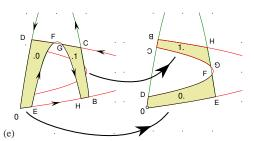
So far we have rules that, given a state space partition, generate a temporally ordered itinerary for a given trajectory. Our next task is the converse: given a set of itineraries, what is the spatial ordering of corresponding points along the trajectories? In answering this question we will be aided by Smale's visualization of the relation between the topology of a flow and its symbolic dynamics by means of 'horseshoes,' such as figure 12.4.

12.3.1 Kneading danish pastry

smale - 19apr2009

The danish pastry transformation, the simplest baker's transformation appropriate to Hénon type mappings, yields a binary coordinatization of all possible periodic points.

smale - 19apr2009 ChaosBook.org version13, Dec 31 2009



235

Figure 12.6: The dynamics maps two (past) strips strips \mathcal{M}_0 , \mathcal{M}_1 into two (future) strips \mathcal{M}_0 , \mathcal{M}_1 . The corners are labeled to aid visualization. Note that the BCGH strip is rotated by 180 degrees. (P. Cvitanović and Y. Matsuoka)

The symbolic dynamics of once-folding map is given by the danish pastry transformation. This generates both the longitudinal and transverse alternating binary tree. The longitudinal coordinate is given by the head of a symbolic sequence; the transverse coordinate is given by the tail of the symbolic sequence. The dynamics on this space is given by symbol shift permutations; volume preserving, with 2 expansion and 1/2 contraction.

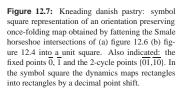
For a better visualization of 2-dimensional non–wandering sets, fatten the intersection regions until they completely cover a unit square, as in figure 12.7. We shall refer to such a 'map' of the topology of a given 'stretch & fold' dynamical system as the *symbol square*. The symbol square is a topologically accurate representation of the non–wandering set and serves as a street map for labeling its pieces. Finite memory of m steps and finite foresight of n steps partitions the symbol square into $rectangles[s_{-m+1}\cdots s_0.s_1s_2\cdots s_n]$, such as those of figure 12.6. In the binary dynamics symbol square the size of such rectangle is $2^{-m} \times 2^{-n}$; it corresponds to a region of the dynamical state space which contains all points that share common n future and m past symbols. This region maps in a nontrivial way in the state space, but in the symbol square its dynamics is exceedingly simple; all of its points are mapped by the decimal point shift (11.20)

exercise 12.2 exercise 12.3

$$\sigma(\cdots s_{-2}s_{-1}s_0.s_1s_2s_3\cdots) = \cdots s_{-2}s_{-1}s_0s_1.s_2s_3\cdots, \tag{12.11}$$

Example 12.4 A Hénon repeller subshift: (continued from example 12.3) The Hénon map acts on the binary partition as a shift map. Figure 12.6 illustrates action $f(\mathcal{M}_0) = \mathcal{M}_0$. The square [01.01] gets mapped into the rectangles σ [01.01] = [10.1] = [[10.10], [10.11]], see figure 12.4 (e). Further examples can be gleaned from figure 12.4.

As the horseshoe mapping is a simple repetitive operation, we expect a simple relation between the symbolic dynamics labeling of the horseshoe strips, and their relative placement. The symbol square points $\gamma(S^+)$ with future itinerary S^+ are constructed by converting the sequence of s_n 's into a binary number by the algorithm (11.9). This follows by inspection from figure 12.9. In order to understand this relation between the topology of horseshoes and their symbolic dynamics, it might be helpful to backtrace to sect. 11.4 and work through and understand first the symbolic dynamics of 1-dimensional unimodal mappings.



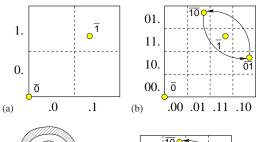
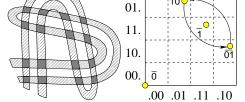


Figure 12.8: Kneading orientation preserving danish pastry: symbol square representation of an orientation preserving once-folding map obtained by fattening the intersections of two forward iterates / two backward iterates of Smale horseshoe into a unit square.

smale - 19apr2009



Under backward iteration the roles of 0 and 1 symbols are interchanged; \mathcal{M}_0^{-1} has the same orientation as \mathcal{M} , while \mathcal{M}_1^{-1} has the opposite orientation. We assign exercise 12.4 to an *orientation preserving* once-folding map the *past topological coordinate* $\delta = \delta(S^-)$ by the algorithm:

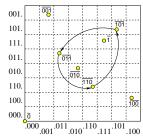
$$w_{n-1} = \begin{cases} w_n & \text{if } s_n = 0\\ 1 - w_n & \text{if } s_n = 1 \end{cases}, \quad w_0 = s_0$$

$$\delta(S^-) = 0.w_0 w_{-1} w_{-2} \dots = \sum_{n=1}^{\infty} w_{1-n} / 2^n.$$
 (12.12)

Such formulas are best derived by solitary contemplation of the action of a folding map, in the same way we derived the future topological coordinate (11.9).

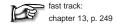
The coordinate pair (δ, γ) associates a point (x, y) in the state space Cantor set of figure 12.4 to a point in the symbol square of figure 12.9, preserving the

Figure 12.9: Kneading danish pastry: symbol square representation of an orientation preserving once-folding map obtained by fattening the Smale horse-shoe intersections of figure 12.4 (e) into a unit square. Also indicated: the fixed points $\overline{0, 1}$, and the 3-cycle points $\overline{(011,110,101)}$. In the symbol square the dynamics maps rectangles into rectangles by a decimal point shift



smale - 19apr2009 ChaosBook.org version13, Dec 31 2009

topological ordering. The symbol square $[\delta, \gamma]$ serves as a topologically faithful representation of the non-wandering set of any once-folding map, and aids us in partitioning the set and ordering the partitions for any flow of this type.



237

12.4 Prune danish

Anyone know where I can get a good prune danish in Charlotte? I mean a real NY Jewish bakery kind of prune danish!

- Googled

In general, not all possible symbol sequences are realized as physical trajectories. Trying to get from 'here' to 'there' we might find that a short path is excluded by some obstacle, such as a disk that blocks the path, or a potential ridge. In order to enumerate orbits correctly, we need to prune the inadmissible symbol sequences, i.e., describe the grammar of the admissible itineraries.

The complete Smale horseshoe dynamics discussed so far is rather straightforward, and sets the stage for situations that resembles more the real life. A generic once-folding map does not yield a complete horseshoe; some of the horseshoe pieces might be pruned, i.e., not realized for particular parameter values of the mapping. In 1 dimension, the criterion for whether a given symbolic sequence is realized by a given unimodal map is easily formulated; any orbit that strays to the right of the value computable from the kneading sequence (the orbit of the critical point (11.13)) is pruned. This is a topological statement, independent of a particular unimodal map. Our objective is to generalize this notion to 2 – dimensional once-folding maps.

Adjust the parameters of a once-folding map so that the intersection of the backward and forward folds is still transverse, but no longer complete, as in figure 12.10(a). The utility of the symbol square lies in the fact that the surviving, admissible itineraries still maintain the same relative spatial ordering as for the complete case.

In the example of figure 12.10 the rectangles [10.1], [11.1] have been pruned, and consequently any trajectory containing blocks $b_1 = 101$, $b_2 = 111$ is pruned, the symbol dynamics is a subshift of finite type (11.24). We refer to the border of this primary pruned region as the pruning front; another example of a pruning front is drawn in figure 12.11 (b). We call it a 'front' as it can be visualized as a border between admissible and inadmissible; any trajectory whose points would fall to the right of the front in figure 12.11 is inadmissible, i.e., pruned. The pruning front is a complete description of the symbolic dynamics of once-folding maps. For now we need this only as a concrete illustration of how pruning rules arise.

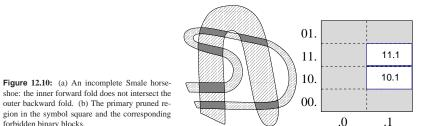
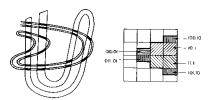
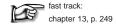


Figure 12.11: (a) An incomplete Smale horseshoe which illustrates (b) the monotonicity of the pruning front: the thick line which delineates the left border of the primary pruned region is monotone on each half of the symbol square. The backward folding in this figure and figure 12.10 is schematic - in invertible mappings there are further missing intersections, all obtained by the forward and backward iterations of the primary pruned region.

forbidden binary blocks.



In the example at hand there are total of two forbidden blocks 101, 111, so For now we concentrate on this kind of pruning because it is particularly clean and simple.



Though a useful tool, Markov partitioning is not without drawbacks. One glaring shortcoming is that Markov partitions are not unique: any of many different partitions might do the job. The C_2 - and D_3 - equivariant systems that we discuss next offers a simple illustration of different Markov partitioning strategies for the same dynamical system.

12.5 Recoding, symmetries, tilings

In chapter 9 we made a claim that if there is a symmetry of dynamics, we must use it. Here we shall show how to use it, on two concrete examples, and in chapter 21 we shall be handsomely rewarded for our labors. First, the simplest example of equivariance, a single 'reflection' C_2 group of example 9.13.

Example 12.5 C_2 recoded: Assume that each orbit is uniquely labeled because 9.6 infinite string $\{s_i\}$, $s_i \in \{+, -\}$ and that the dynamics is C_2 -equivariant under the $+ \leftrightarrow$ interchange. Periodic orbits separate into two classes, the self-dual configurations +-, ++--, +++---, +--+-+-+-, \cdots , with multiplicity $m_n=1$, and the pairs +,-,++-, $--+, \cdots$, with multiplicity $m_n=2$. For example, as there is no absolute distinction

smale - 19apr2009 ChaosBook.org version13, Dec 31 2009 smale - 19apr2009

Table 12.1: Correspondence between the C_2 symmetry reduced cycles \tilde{p} and the full state space periodic orbits p, together with their multiplicities m_p . Also listed are the two shortest cycles (length 6) related by time reversal, but distinct under C_2 .

\tilde{p}	p	m_p
1	+	2
0	-+	1
01	++	1
001	-++	2
011	+++	1
0001	-++-+	1
0011	-+++	2
0111	++++	1
00001	-+-+-	2
00011	-++++	1
00101	-++++	1
00111	-++++	1
01011	+++	2
01111	+++++	1
001011	-+++++	1
001101	-++++++	1

between the 'left' or the 'right' lobe of the Lorenz attractor, figure 3.7 (a), the Floquet multipliers satisfy $\Lambda_+ = \Lambda_-$, $\Lambda_{++-} = \Lambda_{+--}$, and so on. exercise 21.5

The symmetry reduced labeling $\rho_i \in \{0,1\}$ is related to the full state space labeling $s_i \in \{+,-\}$ by

If
$$s_i = s_{i-1}$$
 then $\rho_i = 1$
If $s_i \neq s_{i-1}$ then $\rho_i = 0$ (12.13)

For example, the fixed point $\overline{+} = \cdots + + + + \cdots$ maps into $\cdots 111 \cdots = \overline{1}$, and so does the fixed point $\overline{-}$. The 2-cycle $\overline{-} + = \cdots + - + + \cdots$ maps into fixed point $\cdots 000 \cdots = \overline{0}$, and the 4-cycle $\overline{-} + + - = \cdots - + + - + + \cdots$ maps into 2-cycle $\cdots 0101 \cdots = \overline{01}$. A list of such reductions is given in table 12.1.

Next, let us take the old pinball game and 'quotient' the state space by the symmetry, or 'desymmetrize.' As the three disks are equidistantly spaced, our game of pinball has a sixfold symmetry. For instance, the cycles $\overline{12}$, $\overline{23}$, and $\overline{13}$ in figure 12.12 are related to each other by rotation by $\pm 2\pi/3$ or, equivalently, by a relabeling of the disks. We exploit this symmetry by recoding, as in (12.7).

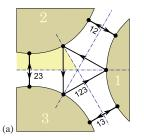
exercise 11.1 exercise 12.6

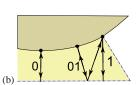
239

Example 12.6 Recoding ternary symbolic dynamics in binary: Given a ternary sequence and labels of 2 preceding disks, rule (12.7) fixes the subsequent binary symbols. Here we list an arbitrary ternary itinerary, and the corresponding binary sequence:

The first 2 disks initialize the trajectory and its direction; $3 \mapsto 1 \mapsto 2 \mapsto \cdots$. Due to the 3-disk symmetry the six distinct 3-disk sequences initialized by 12, 13, 21, 23, 31, 32 respectively have the same weights, the same size state space partitions, and are coded by a single binary sequence. (continued in example 12.7)

Figure 12.12: The 3-disk game of pinball with the disk radius : center separation ratio a:R = 1:2.5. (a) 2-cycles $\overline{12}$, $\overline{13}$, $\overline{23}$, and 3-cycles $\overline{123}$ and $\overline{132}$ (not drawn). (b) The fundamental domain, i.e., the small 1/6th wedge indicated in (a), consisting of a section of a disk, two segments of symmetry axes acting as straight mirror walls, and an escape gap. The above five cycles restricted to the fundamental domain are the two fixed points $\overline{0}$, $\overline{1}$. See figure 9.6 for cycle $\overline{10}$ and further examples.





exercise 12.7 exercise 14.2

Binary symbolic dynamics has two immediate advantages over the ternary one; the prohibition of self-bounces is automatic, and the coding utilizes the symmetry of the 3-disk pinball game in an elegant manner.

exercise 11.2

The 3-disk game of pinball is tiled by six copies of the *fundamental domain*, a one-sixth slice of the full 3-disk system, with the symmetry axes acting as reflecting mirrors, see figure 12.12 (b). Every global 3-disk trajectory has a corresponding fundamental domain mirror trajectory obtained by replacing every crossing of a symmetry axis by a reflection. Depending on the symmetry of the full state space trajectory, a repeating binary alphabet block corresponds either to the full periodic orbit or to a relative periodic orbit (examples are shown in figure 12.12 and table 12.2). A relative periodic orbit corresponds to a periodic orbit in the fundamental domain.

Table 12.2 lists some of the shortest binary periodic orbits, together with the corresponding full 3-disk symbol sequences and orbit symmetries. For a number of deep reasons that will be elucidated in chapter 21, life is much simpler in the fundamental domain than in the full system, so whenever possible our computations will be carried out in the fundamental domain.

Example 12.7 D_3 recoded - 3-disk game of pinball: (continued from example 12.6) The D_3 recoding can be worked out by a glance at figure 12.12 (a) (continuation of example 9.14). For the symmetric 3-disk game of pinball the fundamental domain is bounded by a disk segment and the two adjacent sections of the symmetry axes that act as mirrors (see figure 12.12 (b)). The three symmetry axes divide the space into six copies of the fundamental domain. Any trajectory on the full space can be pieced together from bounces in the fundamental domain, with symmetry axes replaced by flat mirror reflections. The binary $\{0,1\}$ reduction of the ternary three disk $\{1,2,3\}$ labels has a simple geometric interpretation, figure 12.2: a collision of type 0 reflects the projectile to the disk it comes from (back–scatter), whereas after a collision of type 1 projectile continues to the third disk. For example, $\overline{23} = \cdots 232323 \cdots$ maps into $\cdots 000 \cdots = \overline{0}$ (and so do $\overline{12}$ and $\overline{13}$), $\overline{123} = \cdots 12312 \cdots$ maps into $\cdots 111 \cdots = \overline{1}$ (and so does $\overline{132}$), and so forth. Such reductions for short cycles are given in table 12.2, figure 12.12 and figure 9.7.

Table 12.2: D₃ correspondence between the binary labeled fundamental domain prime cycles \tilde{p} and the full 3-disk ternary labeled cycles p, together with the D_3 transformation that maps the end point of the \tilde{p} cycle into the irreducible segment of the p cycle, see sect. 9.12. Breaks in the above ternary sequences mark repeats of the irreducible segment; for example, the full space 12-cycle 1212 3131 2323 consists of 1212 and its symmetry related segments 3131, 2323. The multiplicity of p cycle is $m_p = 6n_{\tilde{p}}/n_p$. The shortest pair of fundamental domain cycles related by time reversal (but no spatial symmetry) are the 6-cycles $\overline{001011}$ and $\overline{001101}$.

241

	$\mathbf{g}_{\tilde{p}}$	~		
	5 p	\tilde{p}	p	$\mathbf{g}_{\tilde{p}}$
	σ_{12}	000001	121212131313	σ_{23}
	C	000011	121212313131232323	C^2
	σ_{23}	000101	121213	e
32313	C	000111	121213212123	σ_{12}
23	σ_{13}	001011	121232131323	σ_{23}
1313	σ_{23}	001101	121231 323213	σ_{13}
31312323	C^2	001111	121231 232312 313123	C
2123	σ_{12}	010111	121312313231232123	C^2
1 23232 31313	C	011111	121321323123	σ_{13}
1 32323	σ_{13}	0000001	121212123232323131313	C
3 2 1 2 1 3	σ_{12}	0000011	1212121 3232323	σ_{13}
3	e	0000101	1212123 2121213	σ_{12}
1 23212 31323	C	0000111	1212123	e
2 13 12 3	σ_{23}			
	1313 3131 2323 2123 1 23232 31313 1 32323	$\begin{array}{c} & C \\ & C \\ 32313 & C \\ 23 & \sigma_{13} \\ 1313 & \sigma_{23} \\ 31312323 & C^2 \\ 2123 & \sigma_{12} \\ 12323231313 & C \\ 132323 & \sigma_{13} \\ 321213 & \sigma_{12} \\ 3 & e \\ 12321231323 & C \\ \end{array}$	$\begin{array}{c ccccccccccccccccccccccccccccccccccc$	$\begin{array}{c ccccccccccccccccccccccccccccccccccc$

Résumé

In the preceding and this chapter we start with a d-dimensional state space and end with a 1-dimensional return map description of the dynamics. The arc-length parametrization of the unstable manifold maintains the 1-to-1 relation of the full d-dimensional state space dynamics and its 1-dimensional return-map representation. To high accuracy no information about the flow is lost by its 1-dimensional return map description. We explain why Lorenz equilibria are heteroclinically connected (it is not due to the symmetry), and how to generate all periodic orbits of Lorenz flow up to given length. This we do, in contrast to the rest of the thesis, without any group-theoretical jargon to blind you with.

For 1-dimensional maps the folding point is the critical point, and easy to determine. In higher dimensions, the situation is not so clear - one can attempt to determine the (fractal set of) folding points by looking at their higher iterates - due to the contraction along stable manifolds, the fold gets to be exponentially sharper at each iterate. In practice this set is essentially uncontrollable for the same reason the flow itself is chaotic - exponential growth of errors. We prefer to determine a folding point by bracketing it by longer and longer cycles which can be determined accurately using variational methods of chapter 29, irrespective of their period.

For a generic dynamical system a subshift of finite type is the exception rather than the rule. Its symbolic dynamics can be arbitrarily complex; even for the logistic map the grammar is finite only for special parameter values. Only some repelling sets (like our game of pinball) and a few purely mathematical constructs (called Anosov flows) are structurally stable - for most systems of inter-

est an infinitesimal perturbation of the flow destroys and/or creates an infinity of trajectories, and specification of the grammar requires determination of pruning blocks of arbitrary length. The repercussions are dramatic and counterintuitive; for example, the transport coefficients such as the deterministic diffusion constant of sect. 25.2 are emphatically not smooth functions of the system parameters. Importance of symbolic dynamics is often grossly unappreciated; as we shall see section 25.2 in chapters 20 and 23, the existence of a finite grammar is the crucial prerequisite for construction of zeta functions with nice analyticity properties. This generic lack of structural stability is what makes nonlinear dynamics so hard.

The conceptually simpler finite subshift Smale horseshoes suffice to motivate most of the key concepts that we shall need for time being. Our strategy is akin to bounding a real number by a sequence of rational approximants; we converge toward the non-wandering set under investigation by a sequence of self-similar Cantor sets. The rule that everything to one side of the pruning front is forbidden might is striking in its simplicity: instead of pruning a Cantor set embedded within some larger Cantor set, the pruning front cleanly cuts out a *compact* region in the symbol square, and that is all - there are no additional pruning rules. A 'selfsimilar' Cantor set (in the sense in which we use the word here) is a Cantor set equipped with a subshift of finite type symbol dynamics, i.e., the corresponding grammar can be stated as a finite number of pruning rules, each forbidding a finite subsequence $_s_1s_2...s_n$. Here the notation $_s_1s_2...s_n$ stands for n consecutive symbols $s_1 1, s_2, ..., s_n$, preceded and followed by arbitrary symbol strings.

The symbol square is a useful tool in transforming topological pruning into pruning rules for inadmissible sequences; those are implemented by constructing transition matrices and/or graphs, see chapters 14 and 15.

Commentary

smale - 19apr2009

Remark 12.1 Stable/unstable manifolds. For pretty hand-drawn pictures of invariant manifolds, see Abraham and Shaw [9.10]. Construction of invariant manifolds by map iteration is described in Simo [12.35]. Fixed point stable / unstable manifolds and their homoclinic and heteroclinic intersections can be computed using DsTool [12.59, 12.60, 12.61]. Unstable manifold turning points were utilized in refs. [12.13, 22.2, 12.32, 12.33, 12.34] to partition state space and prune inadmissible symbol sequences. The arclength parameterized return maps were introduced by Christiansen et al. [12.63], and utilized in ref. [12.37]. Even though no dynamical system has been studied more exhaustively than the Lorenz equations, the analysis of sect. 11.2 is new. The desymmetrization follows Gilmore and Lettelier [9.13], but the key new idea is taken from Christiansen et al. [12.63]: the arc-length parametrization of the unstable manifold maintains the 1-to-1 relation of the full d-dimensional state space dynamics and its 1-dimensional return-map representation, in contrast to 1-dimensional projections of the (d-1)-dimensional Poincaré section return maps previously deployed in the literature. In other words, to high accuracy no information about the flow is lost by its 1-dimensional return map description.

Remark 12.2 Smale horseshoe. S. Smale understood clearly that the crucial ingredient in the description of a chaotic flow is the topology of its non-wandering set, and he

smale - 19apr2009 ChaosBook.org version13, Dec 31 2009

EXERCISES

provided us with the simplest visualization of such sets as intersections of Smale horseshoes. In retrospect, much of the material covered here can already be found in Smale's fundamental paper [1.27], but an engineer or a scientist who has run into a chaotic time series in his laboratory might not know that he is investigating the action (differentiable) of a Lie group G on a manifold M, and that the Lefschetz trace formula is the way to go.

243

Remark 12.3 Pruning fronts. The 'partition conjecture' is due to Grassberger and Kantz [29.3]. The notion of a pruning front and the 'pruning-front conjecture' was formulated by Cvitanović et al. [12.13], and developed by K.T. Hansen for a number of dynamical systems in his Ph.D. thesis [12.20] and a series of papers [12.21]-[12.25]. The 'multimodal map approximation' is described in the K.T. Hansen thesis [12.20]. Hansen's thesis is still the most accessible exposition of the pruning theory and its applications. Detailed studies of pruning fronts are carried out in refs. [12.14, 12.16, 12.15]; ref. [29.5] is the most detailed study carried out so far. The rigorous theory of pruning fronts abeen developed by Y. Ishii [12.17, 12.18] for the Lozi map, and A. de Carvalho [12.19] in a very general setting. Beyond the orbit pruning and its infinity of admissible unstable orbits, an attractor of Hénon type may also own an infinity of attractive orbits coexisting with the strange attractor [12.64, 12.65]. We offer heuristic arguments and numerical evidence that the coexistence of attractive orbits does not destroy the strange attractor/repeller, which is also in this case described by the 2-dimensional danish pastry plot.

Exercises

12.1. **A Smale horseshoe.** The Hénon map of example 3.7

$$\begin{bmatrix} x' \\ y' \end{bmatrix} = \begin{bmatrix} 1 - ax^2 + by \\ x \end{bmatrix}$$
 (12.15)

maps the [x,y] plane into itself - it was constructed by Hénon [3.6] in order to mimic the Poincaré section of once-folding map induced by a flow like the one sketched in figure 11.10. For definitiveness fix the parameters to a = 6, b = -1.

- a) Draw a rectangle in the (x, y) plane such that its nth iterate by the Hénon map intersects the rectangle 2^n times.
- b) Construct the inverse of the (12.15).
- c) Iterate the rectangle back in the time; how many intersections are there between the n forward and m backward iterates of the rectangle?
- d) Use the above information about the intersections to guess the (x, y) coordinates for the two fixed points, a 2-periodic point, and points on the two distinct 3-cycles from table 15.1. The exact periodic points are computed in exercise 13.13.
- 12.2. **Kneading Danish pastry.** Write down the $(x, y) \rightarrow (x, y)$ mapping that implements the baker's map

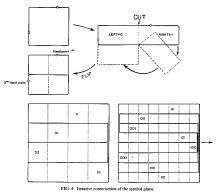


Figure: Kneading danish pastry: symbol square representation of an orientation reversing once-folding map obtained by fattening the Smale horseshoe intersections

exerSmale - 20nov2009

of figure 12.4 into a unit square. In the symbol square the dynamics maps rectangles into rectangles by a decimal point shift. together with the inverse mapping

244

Sketch a few rectangles in symbol square and their forward and backward images. (Hint: the mapping is very much like the tent map (11.4)).

- 12.3. Kneading danish without flipping. The baker's map of exercise 12.2 includes a flip a map of this type is called an orientation reversing once-folding map. Write down the (x, y) → (x, y) mapping that implements are orientation preserving baker's map (no flip; Jacobian determinant = 1). Sketch and label the first few folds of the symbol square.
- 12.4. Orientation reversing once-folding map. By adding a reflection around the vertical axis to the horseshoe map g we get the orientation reversing map \tilde{g} shown in the second Figure above. \tilde{Q}_0 and \tilde{Q}_1 are oriented as Q_0 and Q_1 , so the definition of the future topological coordinate γ is identical to the γ for the orientation preserving horseshoe. The inverse intersections \tilde{Q}_0^{-1} and \tilde{Q}_1^{-1} are oriented so that \tilde{Q}_0^{-1} is opposite to Q, while \tilde{Q}_1^{-1} has the same orientation as Q. Check that the past topological coordinate δ is given by

$$w_{n-1} = \begin{cases} 1 - w_n & \text{if } s_n = 0 \\ w_n & \text{if } s_n = 1 \end{cases}, \quad w_0 = s_0$$

$$\delta(x) = 0.w_0 w_{-1} w_{-2} \dots = \sum_{n=1}^{\infty} w_{1-n} / 2^n (12.16)$$

12.5. **Infinite symbolic dynamics.** Let σ be a function that returns zero or one for every infinite binary string: $\sigma: \{0,1\}^{\mathbb{N}} \to \{0,1\}$. Its value is represented by $\sigma(\epsilon_1, \epsilon_2, \ldots)$ where the ϵ_i are either 0 or 1. We will now define an operator \mathcal{T} that acts on observables on the space of binary strings. A function a is an observable if it has bounded variation, that is, if

$$||a|| = \sup_{\{\epsilon_i\}} |a(\epsilon_1, \epsilon_2, \ldots)| < \infty.$$

For these functions

$$\mathcal{T}a(\epsilon_1, \epsilon_2, \ldots) = a(0, \epsilon_1, \epsilon_2, \ldots)\sigma(0, \epsilon_1, \epsilon_2, \ldots) + a(1, \epsilon_1, \epsilon_2, \ldots)\sigma(1, \epsilon_1, \epsilon_2, \ldots)$$

smale - 19apr2009 ChaosBook.org version13, Dec 31 2009

REFERENCES

245

References 246

(a) (easy) Consider a finite version T_n of the operator \mathcal{T} .

$$T_n a(\epsilon_1, \epsilon_2, \dots, \epsilon_{1,n}) =$$

$$a(0, \epsilon_1, \epsilon_2, \dots, \epsilon_{n-1}) \sigma(0, \epsilon_1, \epsilon_2, \dots, \epsilon_{n-1}) +$$

$$a(1, \epsilon_1, \epsilon_2, \dots, \epsilon_{n-1}) \sigma(1, \epsilon_1, \epsilon_2, \dots, \epsilon_{n-1}).$$

Show that T_n is a $2^n \times 2^n$ matrix. Show that its trace is bounded by a number independent of n.

- (b) (medium) With the operator norm induced by the function norm, show that T is a bounded operator.
- (c) (hard) Show that $\mathcal T$ is not trace class.
- 12.6. 3-disk fundamental domain cycles. (continued from exercise 9.6) Try to sketch $\overline{0}$, $\overline{1}$, $\overline{01}$, $\overline{001}$, $\overline{001}$, $\overline{011}$, \cdots

in the fundamental domain, and interpret the symbols {0, 1} by relating them to topologically distinct types of collisions. Compare with table 12.2. Then try to sketch the location of periodic points in the Poincaré section of the billiard flow. The point of this exercise is that while in the configuration space longer cycles look like a hopeless jumble, in the Poincaré section they are clearly and logically ordered. The Poincaré section is always to be preferred to projections of a flow onto the configuration space coordinates, or any other subset of state space coordinates which does not respect the topological organization of the flow.

12.7. **3-disk pruning.** (Not easy) Show that for 3-disk game of pinball the pruning of orbits starts at R: a = 2.04821419..., figure 11.6. (K.T. Hansen)

References

- [12.1] E. Hopf, Ergodentheorie (Chelsea Publ. Co., New York 1948).
- [12.2] T. Bedford, M.S. Keane and C. Series, eds., Ergodic Theory, Symbolic Dynamics and Hyperbolic Spaces (Oxford Univ. Press, Oxford, 1991).
- [12.3] M.S. Keane, Ergodic theory and subshifts of finite type, in ref. [12.2].
- [12.4] B. Kitchens, "Symbolic dynamics, group automorphisms and Markov partition," in *Real and Complex Dynamical Systems*, B. Branner and P. Hjorth, ed. (Kluwer, Dordrecht, 1995).
- [12.5] R. Bowen, "Markov partitions for Axiom A diffeomorphisms," Amer. J. Math. 92, 725 (1970).
- [12.6] D. Ruelle, Transactions of the A.M.S. 185, 237 (197?).
- [12.7] R. Bowen, Periodic orbits for hyperbolic flows, Amer. J. Math. 94, 1-30 (1972).
- [12.8] R. Bowen, Symbolic dynamics for hyperbolic flows, Amer. J. Math. 95, 429-460 (1973).
- [12.9] R. Bowen and O.E. Lanford, "Zeta functions of restrictions," pp. 43-49 in Proceeding of the Global Analysis (A.M.S., Providence 1968).
- [12.10] V.M. Alekseev and M.V. Jakobson, "Symbolic dynamics and hyperbolic dynamical systems," *Phys. Reports* 75, 287 (1981).
- [12.11] A. Manning, "Axiom A diffeomorphisms have rational zeta function," Bull. London Math. Soc.3, 215 (1971).
- [12.12] W. Thurston, "On the geometry and dynamics of diffeomorphisms of surfaces," Bull. Amer. Math. Soc. 19, 417 (1988).

[12.13] P. Cvitanović, G.H. Gunaratne and I. Procaccia, *Phys. Rev.* A 38, 1503 (1988).

- [12.14] G. D'Alessandro, P. Grassberger, S. Isola and A. Politi, "On the topology of the Hénon Map," J. Phys. A 23, 5285 (1990).
- [12.15] F. Giovannini and A. Politi, "Generating partitions in Hénon-type maps," Phys. Lett. A 161, 333 (1992);
- [12.16] G. D'Alessandro, S. Isola and A. Politi, "Geometric properties of the pruning front," *Prog. Theor. Phys.* 86, 1149 (1991).
- [12.17] Y. Ishii, "Towards the kneading theory for Lozi attractors. I. Critical sets and pruning fronts," Kyoto Univ. Math. Dept. preprint (Feb. 1994).
- [12.18] Y. Ishii, "Towards a kneading theory for Lozi mappings. II. A solution of the pruning front conjecture and the first tangency problem," *Nonlinearity* 10, 731 (1997).
- [12.19] A. de Carvalho, Ph.D. thesis, CUNY New York 1995; "Pruning fronts and the formation of horseshoes," preprint (1997).
- [12.20] K.T. Hansen, Symbolic Dynamics in Chaotic Systems, Ph.D. thesis (Univ. of Oslo, 1994); ChaosBook.org/projects/KTHansen/thesis.
- [12.21] K.T. Hansen, CHAOS 2, 71 (1992).
- [12.22] K.T. Hansen, Nonlinearity 5.
- [12.23] K.T. Hansen, Nonlinearity 5.
- [12.24] P. Cvitanović and K.T. Hansen, "Symbolic dynamics and Markov partitions for the stadium billiard," J. Stat. Phys., (accepted 1996, revised version still not resubmitted); arXiv:chao-dyn/9502005.
- [12.25] K.T. Hansen, Symbolic dynamics IV; a unique partition of maps of Hénon type, in preparation.
- [12.26] Fa-Geng Xie and Bai-Lin Hao, "Counting the number of periods in onedimensional maps with multiple critical points," *Physica A* 202, 237 (1994).
- [12.27] V. Franceschini and L. Russo, J. Stat. Phys. 25, 757 (1981).
- [12.28] M. Benedicks and L. Carleson, Ann. of Math., 122, 1 (1985).
- [12.29] M. Benedicks and L. Carleson, IXth Int. Congr. on Mathematical Physics, in B. Simon et al., eds., p. 489 (Adam Hilger, Bristol, 1989).
- [12.30] M. Benedicks and L. Carleson, Ann. of Math. 133, 73 (1991).
- [12.31] G. D'Alessandro and A. Politi, "Hierarchical approach to complexity ...," Phys. Rev. Lett. 64, 1609 (1990).

refsSmale - 22apr2007 ChaosBook.org version13, Dec 31 2009

refsSmale - 22apr2007

References 247

- [12.32] F. Christiansen and A. Politi, "A generating partition for the standard map," *Phys. Rev. E.* 51, 3811 (1995); arXiv:chao-dyn/9411005.
- [12.33] F. Christiansen and A. Politi, "Symbolic encoding in symplectic maps," Nonlinearity 9, 1623 (1996).
- [12.34] F. Christiansen and A. Politi, "Guidelines for the construction of a generating partition in the standard map," *Physica D* 109, 32 (1997).
- [12.35] C. Simo, "On the analytical and numerical approximation of invariant manifolds," in D. Baenest and C. Froeschlé, Les Méthodes Modernes de la Mécanique Céleste (Goutelas 1989), p. 285.
- [12.36] C. Simo, in *Dynamics and Mission Design Near Libration Points*, Vol. 1-4, (World Sci. Pub., Monograph Ser. Math., 2000-2001).
- [12.37] Y. Lan and P. Cvitanović, "Unstable recurrent patterns in Kuramoto-Sivashinsky dynamics," Phys. Rev. E 78, 026208 (2004); arXiv:0804.2474.
- [12.38] T. Hall, "Fat one-dimensional representatives of pseudo-Anosov isotopy classes with minimal periodic orbit structure," *Nonlinearity* 7, 367 (1994).
- [12.39] P. Cvitanović and K.T. Hansen, "Symbolic dynamics of the wedge billiard," Niels Bohr Inst. preprint, unpublished (Nov. 1992)
- [12.40] P. Cvitanović and K.T. Hansen, "Bifurcation structures in maps of Hénon type," *Nonlinearity* 11, 1233 (1998).
- [12.41] R.W. Easton, "Trellises formed by stable and unstable manifolds in plane," Trans. Am. Math. Soc.294, 2 (1986).
- [12.42] V. Rom-Kedar, "Transport rates of a class of two-dimensional maps and flows," *Physica D* 43, 229 (1990).
- [12.43] V. Daniels, M. Vallières and J-M. Yuan, "Chaotic scattering on a double well: Periodic orbits, symbolic dynamics, and scaling," *Chaos* 3, 475 (1993).
- [12.44] P.H. Richter, H.-J. Scholz and A. Wittek, "A Breathing Chaos," Nonlinearity 1, 45 (1990).
- [12.45] F. Hofbauer, "Periodic points for piecewise monotone transformations," Ergod. The. and Dynam. Sys. 5, 237 (1985).
- [12.46] F. Hofbauer, "Piecewise invertible dynamical systems," Prob. Th. Rel. Fields 72, 359 (1986).
- [12.47] K.T. Hansen, "Pruning of orbits in 4-disk and hyperbola billiards," CHAOS 2, 71 (1992).
- [12.48] G. Troll, "A devil's staircase into chaotic scattering," Pysica D 50, 276 (1991)
- [12.49] P. Grassberger, "Toward a quantitative theory of self-generated complexity," Int. J. Theor. Phys 25, 907 (1986).

References 248

- [12.50] D.L. Rod, J. Diff. Equ. 14, 129 (1973).
- [12.51] R.C. Churchill, G. Pecelli and D.L. Rod, J. Diff. Equ. 17, 329 (1975).
- [12.52] R.C. Churchill, G. Pecelli and D.L. Rod, in G. Casati and J. Ford, eds., Como Conf. Proc. on Stochastic Behavior in Classical and Quantum Hamiltonian Systems (Springer, Berlin 1976).
- [12.53] R. Mainieri, Ph.D. thesis, New York Univ. (1990); Phys. Rev. A 45, 3580 (1992)
- [12.54] M.J. Giannoni and D. Ullmo, "Coding chaotic billiards: I. Non-compact billiards on a negative curvature manifold," *Physica* D 41, 371 (1990).
- [12.55] D. Ullmo and M.J. Giannoni, "Coding chaotic billiards: II. Compact billiards defined on the pseudosphere," *Physica* D 84, 329 (1995).
- [12.56] H. Solari, M. Natiello and G.B. Mindlin, "Nonlinear Physics and its Mathematical Tools," (IOP Publishing Ltd., Bristol, 1996).
- [12.57] R. Gilmore, "Topological analysis of chaotic time series data," Revs. Mod. Phys. 70, 1455 (1998).
- [12.58] E. Hille, Analytic function theory II, (Ginn and Co., Boston 1962).
- [12.59] A. Back, J. Guckenheimer, M. R. Myers, F. J. Wicklin and P. A. Worfolk, "DsTool: Computer assisted exploration of dynamical systems," *Notices of the AMS* 39, 303 (1992).
- [12.60] B. Krauskopf and H. M. Osinga, "Investigating torus bifurcations in the forced Van der Pol oscillator," pp. 199–208 in E. Doedel and L. Tuckerman, eds., Numerical Methods for Bifurcation Problems and Large-Scale Dynamical Systems, The IMA Volumes in Mathematics and its Applications 119 (Springer-Verlag, New York 2000).
- [12.61] J. P. England, B. Krauskopf and H. M. Osinga, "Computing onedimensional stable and unstable sets of planar maps without the inverse," *J. Applied Dynam. Systems* 3, 161 (2004).
- [12.62] J. F. Gibson, J. Halcrow, and P. Cvitanović, "Visualizing the geometry of state-space in plane Couette flow," J. Fluid Mech. 611, 107 (2008); arXiv:0705.3957.
- [12.63] F. Christiansen, P. Cvitanović and V. Putkaradze, "Hopf's last hope: spatiotemporal chaos in terms of unstable recurrent patterns," *Nonlinearity* 10, 55 (1997); arXiv:chao-dyn/9606016.
- [12.64] S.E. Newhouse, *Topology* **13**, 9 (1974).
- [12.65] S.E. Newhouse, Publ. Math. IHES 50, 101 (1979).

refsSmale - 22apr2007 ChaosBook.org version13. Dec 31 2009